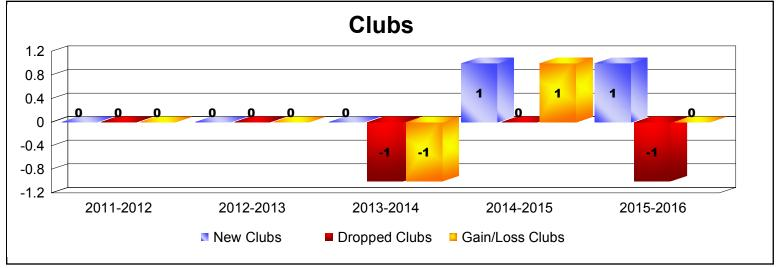
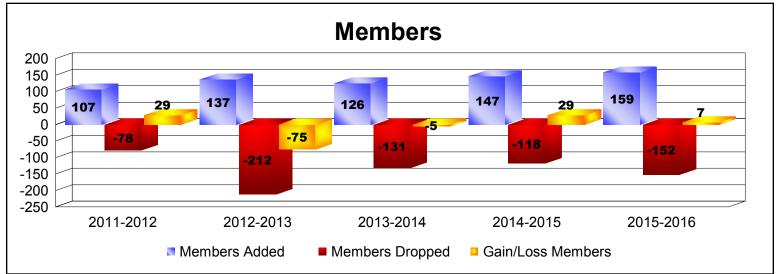
District 110BZ

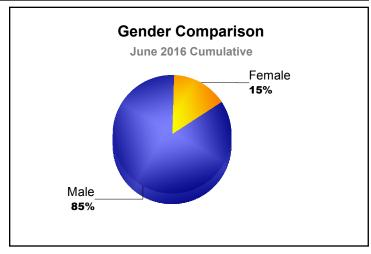
As of June 2016 Cumulative

Year	New Clubs	Dropped Clubs	Gain/ Loss Clubs	New Members	Charter Members	Reinstate Members	Transfer Members	Total Member Added	Total Members Dropped	Gain/ Loss Members
2011-2012	0	0	0	106	0	0	1	107	-78	29
2012-2013	0	0	0	129	0	3	5	137	-212	-75
2013-2014	0	-1	-1	112	0	5	9	126	-131	-5
2014-2015	1	0	1	112	20	5	10	147	-118	29
2015-2016	1	-1	0	126	21	11	1	159	-152	7
Average	0	0	0	117	8	5	5	135	-138	-3









MBR0065 Page 1 of 1 9/15/2016 10:42:41AM